

# PL-C Series Plasma Cutting

Low Power Consumption

Efficient

Fast

High Repeatability

DURMA

d'h

Precise



Strong

As a total supplier for sheet metal manufacturing with almost 70 years of experience, Durma understands and recognizes the chal-lenges, requirements and expectations of the industry. We strive to satisfy the ever higher demands of our customers by continuously improving our products and processes while researching and implementing the latest technologies

In our three production plants with a total of 150.000 m<sup>2</sup>, we dedicate 1,000 employees to delivering high quality manufacturing solutions at the best performance-to-price ratio in the market.



# PRODUCTION IS NORE EFFECTIVE NOW

From the innovations developed at our Research & Development Center to the technical support given by our worldwide distributors, we all have one common mission: to be your preferred partner.

Durmazlar offers it's machines to the world markets under the Durma brand.





High technology, modern production lines



3 High quality machines designed in R&D Centre

Top quality components



## **PL-C** Plasma Cutting Series

Durma has redefined its plasma cutting technolgy with PL-C series. The PL-C Series is manufactured as a true precision tool for plasma cutting. These high performance plasma machines are designed to cut a wide range of mild steel, stainless steel and aluminum.

4


DURMA

e)

- Precise Cutting
- High Durability
- Energy Efficiency
- Low energy consumption

### Perfectly equipped for precise cuts Why DURMA Plasma Cutting Machines

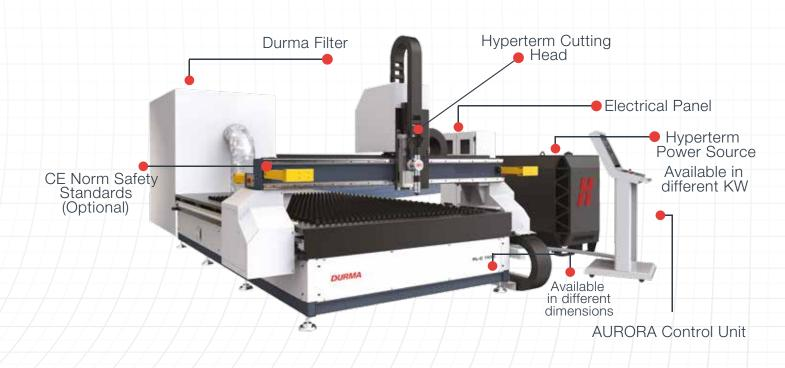
- Better and faster and more precise cuts
- Rigid body structure
- Long Durability
- Hi-tech equipment
- AURORA Plasma Software
- Reliable brand



## A PLASMA THAT YOU CAN COUNT ON

#### "Reliability and Durability" that what makes a DURMA plasma

PLC Plasma cutting machines are relabile source of plasma cuttings when it comes to higher level of material thickness. Hyperterm cutting head and AURORA plasma software ensure precise and quality cuts. AURORA enables users to enhance plasma with extensive specifications and capabilities. Depending on material and thickness, cut quality and cutting speed we can offer you the appropriate solutions for your tasks.



#### **General Specifications**

- Sensitive, precise Hyperterm cutting head
- DURMA designed and copyrighted AURORA control unit
- Hypertherm power supply options for different sheet thicknesses
- Rigid body structure with long durability and high performance
- Electrical Panel and Durma Filter that creates safer working environment
- Sensitive solutions at high material thickness
   Variaty of dimension models can be made as
- Variety of dimension models can be made according to the size of material to be cut
- CE Norm Safety Standarts (Wire)
- Environment friendly, enery efficient and eye-pleasing AURORA software

## PLC SERIES Standard Equipment

#### Steel Construction

Strenghtened steel body structure increases DURMA plasma's durability and performance.





**CNC Crowning System** 

#### Hypertherm Cutting Head

Hypertherm cutting head is designed for fast cutting speeds, long life and superior cut quality for high productivity and low operating costs. Hyperterm delivers superior HyPerformance cutting across a broad range of application needs, from very thin to heavier thickness.



#### **Durma CNC Control Unit**

PLC series come with standard DURMA CNC control unit that provides convinient user experience. Users can realize tasks on plasma efficiently with a user-friendly control unit.



#### Hypertherm Power Source

Hypertherm combines fast cutting speeds, rapid process cycling, quick changeovers and high reliability to maximize poductivity. Key advantages are new HDi thin stainless steel technology, superior cut quality and consistency, maximized productivity, minimized operating cost and unmatched reliability.



Linear Guide Front Sheet Supports



**CE Laser Safety System** 



90 Degree Endless Bend

6

## PLC SERIES OPTIONAL EQUIPMENT

#### Bevel Cutting

Precision and accuracy are two important elements that define Durma Bevel cutting device. It allows users to cut up to 45 degrees angle and automatically controls torch height to prevent distrubtions and collisions.

Depending on power source, Bevel cut can handle up to 40 mm of material thickness.



#### Drilling Head

Drilling head is an optional feature that is designed for variety of drilling types. It can include up to six drilling head that can drill the plate according to program set on the software.



#### DURMA Filter Unit

Drilling head is an optional feature that is designed for variety of drilling types. It can include up to six drilling head that can drill the plate according to program set on the software.





DURM

#### Pipe Cutting

Different industrial applications can be performed with PLC series. In this matter, PLC series answer to your pipe cutting needs perfectly. Increased productivity and accuracy can be achieved with pipe cutting option on PLC series.







## **AURORA** Plasma Cutting Software

#### "One single software to consondilate all of your needs..."

Let us introduce our latest development on plasma cutting technologies:

**DURMA** has realized **AURORA** that will answer to your cutting needs. Durma ensures convinience for its user with AURORA that consondilates all of your cutting needs with a single software.

Durma named this software AURORA because it has a eye-pleasing interface and it is very user-friendly. Aurora is applicable to variety of industrial applications such as **plasma cutting**, **oxi cutting**, **bevel cutting**, **pipe cutting**, **drilling**, **tapping** and most importantly **true hole technology**.

We burst with pride of AURORA and we would like it to be heard by everyone. That is why it features multi-language and manual translation mode to address its users on a global scale.

AURORA is set as standard software on all DURMA plasma cutting machines and ready to operate on a 24/7 basis.



Fast Data Entry Task Management Increased Efficieny

Complete Service Increased Productivity User-friendly Interface Remote Service Mode Flexible Operation Ability



## **HYPERTHERM** Plasma Power Source

#### "Perfect equipment for perfect results..."

The XPR300<sup>™</sup>M represents the most significant advance in mechanized plasma cutting technology, ever. This next generation system redefines what plasma can do by expanding its capabilities and opportunities in ways never before possible. With unmatched X-Definition® cut quality on mild steel, stainless steel and aluminum, the new XPR300 increases cut speed, dramatically improves productivity and slashes operating costs. New ease-of-use features and engineered system optimization make the XPR300 easier to run with minimal operator intervention, while also ensuring optimal performance and unmatched reliability.



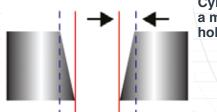
## **True Hole Technology**

Hypertherm's patent-pending True Hole cutting technology for mild steel produces significantly better hole quality than what has been previously possible using plasma. This is delivered automatically without operator intervention, to produce unmatched hole quality that surpasses the competition.




With True Hole technology cut with XPR Plasma

#### Cross section of a hole



Cylindricity is a measure of hole quality



#### Without True Hole technology cut with XPR Plasma

Hypertherm's True Hole cutting technology for mild steel is exclusively available for use on Hypertherm's XPR auto gas plasma systems and is automatically applied by our cutting optimization and nesting software and CNC software to holes up to 1" with hole diameter to thickness ratios as low as 1:1.

True Hole technology is a specific combination of the following parameters that is linked to a given amperage, material type,material thickness and hole size:

- Process gas type
- Gas flow
- Amperage
- Piercing methodology
- Lead in/out technique
- Cut speed
- Timing

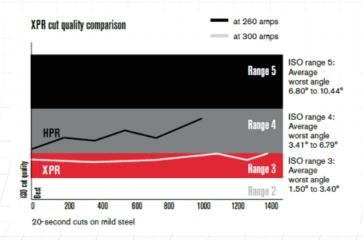
True Hole Technology requires a HyPerformance Plasma XPR auto gas system along with a True Hole enabled cutting table, nesting software, CNC, and torch height control.

## PL-C

## **HYPERTHERM XPR 170 / 300**

- Unmatched performance. Unbeatable operating cost.
- Industry leading X-Definition cut quality
- Optimized productivity and reduced operating costs
- Expanded HyDefinition technology
- Vented Water Injection (VWI)
- Improved torch geometry

The XPR advances HyDefinition® cut quality by blending new technology with refined processes for next generation, X-Definition cutting on mild steel, stainless steel and aluminum.





Unmatched mild steel cutting performance and superior angularity and edge finish on stainless steel up to 12 mm (1/2"). This is delivered through a new N2 HDi™ process that prevents the mixing of air into the plasma gas, creating an improved, brighter edge finish.

#### Vented Water Injection™ (VWI) konsolu

All Core console capabilities plus a more than 10% increase in piercing thickness with argon-assist. Significantly enhanced stainless steel and aluminum capabilities are delivered with the addition of F5 HDi processes and patent pending Vented Water Injection (VWI).

#### OptiMix<sup>™</sup> console

All the capabilities of the Core and VWI consoles plus discrete 3-gas mixing – Ar, H2, and N2 – for the world's most flexible, premium stainless steel and aluminum cutting capability.



- Consistent ISO range 2 results on thin mild steel
  Extended ISO range 3 cut quality results
- compared with earlier plasma technology
- Superior stainless steel cut quality across all thickness ranges
- Superior results on aluminum using Vented Water Injection™ (VWI)







## HYPERTHERM MAXPRO200 Long Life air and oxygen plasma

The MAXPRO200 plasma cutting system achieves impressive cut speeds, consistent cut quality and exceptional consumable life with air or oxygen plasma gas. Optimized cutting parameters are automatically set and controlled in one step for easy operation. Engineered for heavy-duty, high capacity mechanized and handheld cutting and gouging, the MAXPRO200 delivers reliable performance across a wide range of industrial applications.

#### OXY Cut

Durma CNC controlled cutting oxygen provides 120 mm cutting opportunity. There is 45-degree angle cutting manual option in A axis and B axis. In terms of special applications, cutting thickness of 200 mm can be done easily.

#### Air Dryer


It dries the moisture in the air in the environment and enables it to be used in the machine. Dry air is a requirement to ensure the long-term operation of system equipment, especially in the case of plasma cutting.

#### Longer Consumable Life

With long-life technology patent, we provide long consumable life for materials by using the world class equipments and control systems. The wide range of cutting options with the high cutting speeds on same materials are applied. High performance materials are designed to provide quality cuts with lower costs.







Machine may not look as it appears

#### CNC Control Unit

Durmazlar uses own plasma software called Aurora on Beckoff CP 2919 control units. Users can load cutting parameters easily. Also users can call preloaded simple shapes from the library and can add more new shapes to the library. The cutting process can be seen on the screen during cutting.

The Control Panel can be connected to another computer or LAN by Ethernet Connection Point.

The machine automatically searchs the plate, machine finds the zero point and calculates the angle automatically.

#### CAD Cam Software

Metalix/Lantek software is available for easy programming and drawing of parts. It also easily and quickly converts DXF and DWG files to machine language for cutting.

The automatic nesting feature looks at the multiple parts to be cut from the sheet, and then organizes them on the sheet in the most efficient way. Lower material costs.



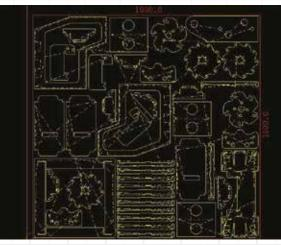
#### Torch Height Control

Durma Torch Height Control System is designed for Plasma Cutting Machines such as cutting process on X-Y tables. System sets cutting height automatically between Torch and Working Part by using ark voltage.

Breakaway System protects the Torch via stopping the system if there is any error on system occurs crashes.









## **Fume Extraction System**

It is designed for filtration of released smoke and dust in the plasma cutting applications

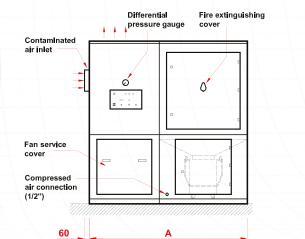
Panel filters produced with non-woven polyester and covered with PTFE membrane. Panel filters 0.2-2 micron range particles are capable of filtering efficiency of 99.9%. It filtrates; According to DIN EN 60335 standard it is Class: M and According to DIN EN 1822 standard it is Class: H13. Average filter life is 20,000 operating hours. There is dust bucket. Easy Strippers are fully sealed wheel-mounted.

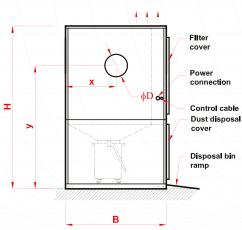
Dust bucket volume is 80 lt.

Low noise level with advanced silencer structure <70dB(A)

All connection pipes between Plasma Machine and Filter galvanized. Galvanised pipes minimizes losses.

|   | Туре     | Capacity (m³/h) | Motor (kW) | Fan Pressure (Pa) | Filter Surface (m²) | Filter Number | A (mm) | B (mm) | H (mm) | ØD (mm) | X (mm) | Y (mm) | Weight (kg) |
|---|----------|-----------------|------------|-------------------|---------------------|---------------|--------|--------|--------|---------|--------|--------|-------------|
|   | PL-6000  | 6000            | 7,5        | 2950              | 95                  | 10            | 2384   | 1514   | 2190   | 350     | 901    | 1419   | 795         |
| _ | PL-8000  | 8000            | 7,5        | 2300              | 133                 | 14            | 3004   | 1514   | 2190   | 400     | 901    | 1419   | 925         |
|   | PL-10000 | 10000           | 11         | 2600              | 152                 | 16            | 3382   | 1514   | 2190   | 450     | 901    | 1419   | 1160        |





Long life cartridge

Easy filter maintenance











#### Multi Drilling Head

Durma multi drilling systems are designed as mass production-oriented .The existence of 4 and 6 options is available and HSK-63 series are used with tool holders which have high precision.



#### Bevelling Head

Durma 5-axis Plasma Angled Cutting Unit special designed for respond to multiple angled cuttings.

Durma 5-axis Cutting can be done by providing a 45 degrees angle by angle cutting unit and quickly switch between different angles it allows you to smooth contours.



#### Single Drilling Head

Durma single drilling systems are designed with a compact structure. M16 tapping; it has the capacity of drilling up to Ø20

## **Pipe Cutting**

Durma pipe-profile cutting unit has been specially designed to cut the tubes and profiles of different sizes.

| Max Speed                                  | mmpm | 2500    |
|--|------|---------|
| Minimum Pipe Diameter                      | mm   | Ø50     |
| Maximum Pipe Diameter                      | mm   | Ø400    |
| Maximum Profile Size                       | mm   | 250x250 |
| Maximum Pipe-Profile Length                | mm   | 6000 mm |
| Maximum Pipe-Profile Weight                | kg   | 1150 kg |
| Mirror Mechanism: 4 Clamp, Manual Crimping |      |         |
|  |      |         |



Patented Durma modular tables contains on a lot of advantages, such as high-precision cutting quality and easy installation.

Durma plazma cutting machine tables are with high engineering design devided, section by section in a horizontal and vertical way to achive the maximum efficiency of the filter.

DURMA

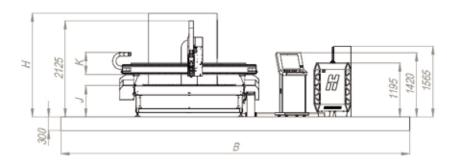
Cover on the cut section are controlled by pneumatic valves.

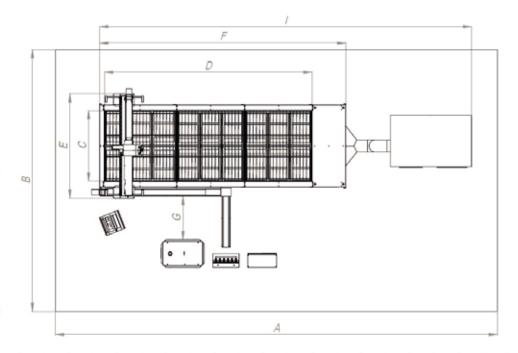
Easy Installation
 High Sensitivity
 Easy Cleaning

## **Power Source Specifications**

| POWER SOURCE SPECIFICATIONS                               | Unit | Hypertherm<br>XPR 170                      | Hypertherm<br>XPR 300                      | Hypertherm<br>MAXPRO 200                        |  |
|---|------|--|--|---|--|
| Gas Console   | -    | Core/VWI/Optimix                           | Core/VWI/Optimix                           | -   |  |
| Max. High Quality Cutting Capacity (MS) (Edge Start)      | mm   | 60   | 80   | 50  |  |
| Max. High Quality Cutting Capacity (MS) (Pierce Capacity) | mm   | 40<br>35                                   | 50<br>45                                   | 32  |  |
| Max. Positioning Speed X / Y                              | mm   | 35000                                      | 35000                                      | 35000   |  |
| Positioning Accuracy                                      | mm   | +/-0.1                                     | +/-0.1                                     | +/-0.1  |  |
| Repeatability   | mm   | 0.01                                       | 0.01                                       | 0.01  |  |
| Output Current  | А    | 170  | 300  | 200   |  |
| Current Regulation Range                                  | А    | 30 - 170                                   | 30 - 300                                   | 50 - 200  |  |
| Cutting Angle (ISO9013:2000 Category range)               | -    | 2 - 4                                      | 2 - 4                                      | 4 - 5   |  |
| Plasma Gas  | -    | O2, N2, H35.F5<br>Air                      | N <sub>2</sub> , F5, Ar, H35,<br>O2, Air   | O <sub>2</sub> , N <sub>2</sub> ,H35,F5,<br>Air |  |
| Plasma Shield Gas   | -    | O <sub>2</sub> , N <sub>2</sub> , Air, H35 | O <sub>2</sub> , N <sub>2</sub> , Air, H35 | O2, N2, Air, H35                                |  |

## **Power Source Specifications**





| Machine<br>Type                         | Machine<br>Installation<br>Length | Machine<br>Installation<br>Width | Part<br>Cutting<br>Area<br>Width | Part<br>Cutting<br>Area<br>Length | Machine<br>Width | Machine<br>Length | Distance<br>Between<br>Machine and<br>Power Supply | Filter<br>Height | Machine<br>Length<br>with Filter | Table<br>Height | Z-axis<br>Stroke | Weight<br>(Without<br>Filter) |
|---|-----------------------------------|----------------------------------|----------------------------------|-----------------------------------|------------------|-------------------|--|------------------|----------------------------------|-----------------|------------------|-------------------------------|
| .,,,,,,,,,,,,,,,,,,,,,,,,,,,,,,,,,,,,,, | A                                 | В                                | с                                | D                                 | E                | F                 | G  | н                | I                                | J               | к                |                               |
| PL-C 1530                               | 10000                             | 6500                             | 1580                             | 3100                              | 2500             | 4240              | 1500   | 2200             | 9444                             | 700             | 220              | 3000 Kg                       |
| PL-C 2040                               | 11000                             | 7700                             | 2080                             | 4100                              | 3000             | 5240              | 1500   | 2200             | 10424                            | 700             | 220              | 4500 Kg                       |
| PL-C 2060                               | 13000                             | 7700                             | 2080                             | 6100                              | 3000             | 7240              | 1500   | 2200             | 12424                            | 700             | 220              | 6000 Kg                       |
| PL-C 20120                              | 19500                             | 7700                             | 2080                             | 12100                             | 3000             | 13240             | 1500   | 2200             | 19044                            | 700             | 220              | 11500 Kg                      |
| PL-C 25120                              | 19500                             | 8200                             | 2580                             | 12100                             | 3500             | 13240             | 1500   | 2200             | 19044                            | 700             | 220              | 13000 Kg                      |
| PL-C 30120                              | 19700                             | 8700                             | 3080                             | 12100                             | 4000             | 13240             | 1500   | 2200             | 19422                            | 700             | 220              | 15000 Kg                      |

## **STANDARD & OPTIONAL EQUIPMENT**

### **Standard Equipment**

Welded Steel Construction

DURMA CNC Control Unit (AURORA) Remote Control Diagnostic (Ethernet) Lantek/Metalix Software W/Autonesting Cutting Plate Alignment by Laser DURMA Torch Height Control Two Side Motion Control System (Rack & Pinion) AC Servomotors for X & Y axes motion CNC control outputs/inputs for filter unit Consumables starting kit Plasma torch\* Torch connect console\*

\*If Power source is selected

### **Optional Equipment**

Hypertherm Max Pro 200 Hypertherm XPR 300 Core Gas Console for Hypertherm XPR 170 / 300 VWI Gas Console for Hypertherm XPR 170 / 300 Optimix Gas Console for Hypertherm XPR 170 / 300 **CE Norm Safety Wire Oxy-fuel Torch** Plasma Torch Brake System Man. Plasma Bevelling Head (+/- 45) Cnc. Plasma Bevelling Head (+/- 45) Single Drilling Head 4 - 6 Drilling Heads Filter for 170 A Filter for 300 A Filter for 400 A Air Dryer Tube Cutting Device Ø50 mm - Ø400 mm Additional Support for Tube cutting device Fault and Program end signal lamp Pendant Control

## FAST ON SERVICE AND SPARE PARTS

DURMA provides the best level of service and spare parts with qualified personnel and spare parts in stock. Our experienced and professional service personnel are always ready at your service. Our professional training and application enriched courses will give you an advantage to use our machinery.



## **Product Groups**





































- Durma International durmainternational
- durmaint
  - durmamachines
- in Durmazlar



Durmazlar Makina San. ve Tic. A.Ş. OSB 75. Yıl Bulvarı Nilüfer-Bursa / Türkiye P: +90 224 219 18 00 F: +90 224 242 75 80 info@durmazlar.com.tr



www.durmazlar.com.tr